THE HAIRSTYLIST APPRENTICESHIP GUIDE - 2022



BEAUTIFUL - PROFESSIONAL - UNITED







APPRENTICESHIP REGISTRATION

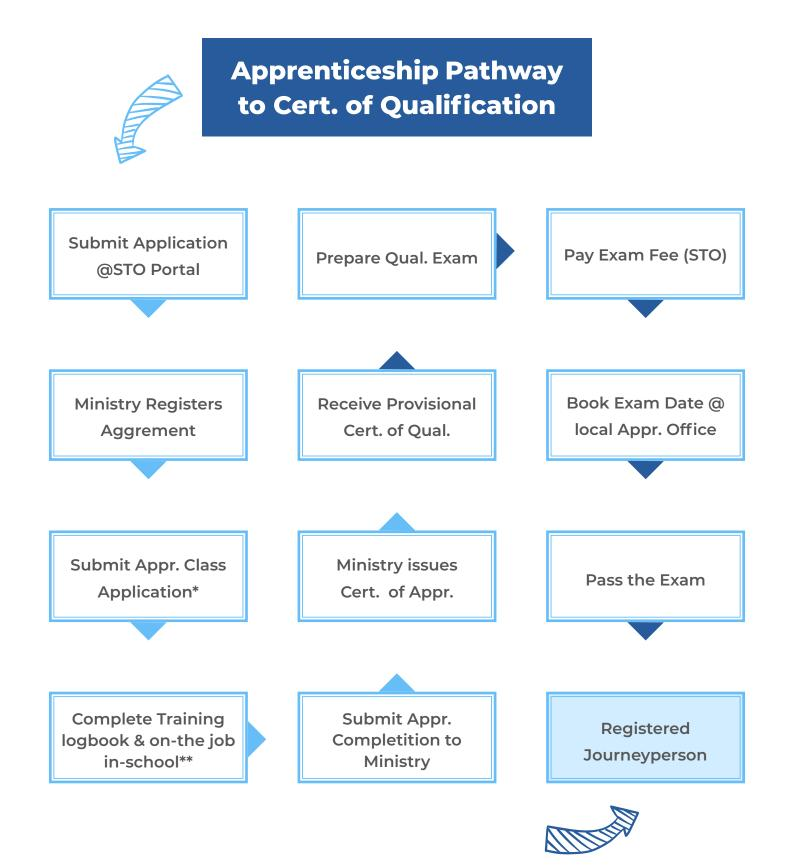
This module provides information and services to help you determine if you qualify for a hairstylist apprenticeship program, to find an employer or sponsor and to apply to be an apprentice.

Once your application is approved, a staff from the Ministry of Labour, Immigration, Training and Skills Development ("the Ministry" throughout the modules) local Apprenticeship Office will contact you and your employer to sign a Registered Training Agreement.

There are multiple pathways to become a professional hairstylist. Traditionally, you start a hairstylist apprenticeship with on-the-job training, followed by short periods of in-class technical training as your apprenticeship progresses. Additionally, the other pathway for apprentices is to complete their education at either an approved college or private career college in Ontario. For each pathway, an apprentice must also complete on-the-job training

COURSE A1.1 REGISTRATION

Available Pathways of Education:		
- Diagram of Pathway to achieving a Certificate of		
Qualification (C of Q)		
- Pathways to Become a Professional Hairstylist,		
Registration Procedure:		
- Read the qualification requirements,		
- Find a sponsor and collect necessary information		
- Registration for apprenticeship		
@ Skilled Trades Ontario Portal,		
- After the Ministry approval, sign your training		
agreement with your sponsor.		
Completion Procedure:		
- Completion		



A1.1.1 AVAILABLE PATHWAYS OF EDUCATION

Pathways to Become a Professional Hairstylist

PATHWAYS TO BECOME A PROFESSIONAL HAIRSTYLIST

How you prepare for a hairstylist apprenticeship depends on your situation:

You're a youth or adult and not in high school or college (Pathway01 ⇒ to follow traditional apprenticeship path)

You have a recent high school diploma or equivalent and you are about to go to a college or a Private Career College (Pathway02 S apply to accredited Diploma or Certificate Programs)

You're in high school, either Grade 11 or 12 (Pathway03 ⇒ register to OYAP)

Traditional hairstylist apprenticeship (Pathway01):

A person seeking an apprenticeship is responsible for finding an employer who will sponsor him or her. The employer and apprentice registers with the local Ontario Apprenticeship Office. Only after this is done does the apprenticeship-training period officially begin.

The program duration for the apprenticeship pathway is

approximately two years of 3020 hours of on-the-job training and two levels of in-school training consisting of 240 hours each level.

If an apprentice is a Traditional Apprentice, they are invited to school by the local Apprenticeship offices and then they register at a local training delivery agency. Usually this is the local colleges.

Public Colleges & Private Career Colleges (Pathway02):

Public Colleges and Private Career Colleges offer 1500-hour hairstylist programs that consist of classroom theory and practical training. After completing the programs, graduates must register as apprentices and gain approximately 2000 hours of on-the-job experience until they meet the requirements for certification.

Note At any point, the student (with their grade 12 diploma or equivalent) may be eligible to register at an Apprenticeship office of the Ministry as an apprentice to complete the 2000

hours of on-the-job experience

Ontario Youth Apprenticeship Program (Pathway03):

If you're in high school, you can earn co-op education credits through work placements in the hairstylist trade. Co-op education credits are secondary school credits that you earn through a work placement.

For more information on OYAP Hairstylist Program, please visit <u>this OYAP site</u>.

How to qualify

To qualify for the Ontario Youth Apprenticeship Program (OYAP), you must:

- Be in your graduating year with at least 26 credits
- Have an interest in working within the Service Sector as a Hairstylist
- Be in good academic standing, including completion of all compulsory courses required for an Ontario Secondary School Diploma
- A limited number of spaces are available.

How to apply

Contact the OYAP coordinator for your school board. Find your school board's coordinator below. Visit the <u>OYAP website</u>.

A1.1.2 REGISTRATION PROCEDURE

Course A1.1.2 of this Guide is designed to assist the hairstylist apprenticeship candidates to initiate registering process and complete the formal application procedure with a training agreement with candidate's sponsor.

- A. Qualification Requirements
- B. How to Find a Sponsor
- C. Documents Required to Register an Apprentice
- D. How to Fill in a Training Agreement

A. QUALIFICATION REQUIREMENTS



To qualify for a hairstylist apprenticeship, you must:

Have legal permission to work in Canada (for example, have a valid social insurance number)

Meet the Ontario Provincial educational requirements for hairstylist trade:

The requirement for hairstyling training programs in Ontario states that all apprentices in hairstyling must have a grade 12 diploma (Ontario Secondary School Diploma) or other provincial equivalent, such as a General Educational Development Certificate (GED).

Students without a grade 12 diploma or equivalent will not be eligible to be registered as an apprentice.


Students can complete the grade 12 or equivalent while in the hairstyling program, however the diploma or equivalent must be obtained prior to seeking acceptance as an apprentice. Students who study hairstyling at a private career college must complete a total of 1500 hours of instruction as outlined in the training standard for the hairstylist trade.

You can reach to the Hairstylist Apprenticeship Training Standard Log Book- 332A - 2013 at this <u>link</u>.

Have a sponsor in Ontario:

A sponsor is a licensed hairstylist who provides you with the on-thejob training.

You can see detailed sponsor/ mentorship information at the next section.



B. HOW TO FIND A SPONSOR

A sponsor is someone who provides you with apprenticeship training. Below is a list of ways to find a sponsor/mentor for your apprenticeship:

Sponsor Chanels

Guidance counsellor: If you're in high school, ask your guidance counsellor for advice and referrals for the Ontario Youth Apprenticeship Program and other programs (<u>Specialist High Skills Major, dual credit</u> <u>program</u>.)

Colleges: Most colleges have an employment office or can direct students to a career centre to help find apprenticeship opportunities.

Online: Visit the <u>Ontario job bank</u> to post your resume and availability for an apprenticeship in your chosen trade.

Employment Ontario Offices:

These offices are scattered across the province and these offices offer employment services and training opportunities, like matching apprentices to sponsors.

Local Salons: Research local professional hairstylist and barber salons. Try your local online resources, newspapers, or other directories.

Your network: Ask around to see if anyone you know is in the hairstylist trades and if they are hiring or know someone who is hiring.

Application and tracking of apprenticeship training process is done over <u>The Skilled Trades</u> <u>Ontario Portal</u>. This portal provides individuals with secure access to online services. As the

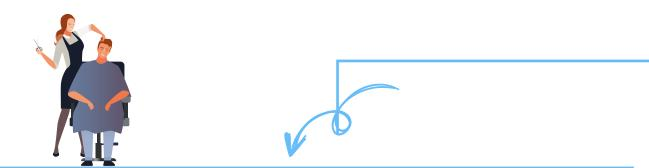
As the Government of Ontario hosts the Skilled Trades Ontario Portal, creating a "My Ontario Account" is required to access services online both for sponsors and apprentices.

There is an extra step prior to online registration if your sponsor does not have a Sponsor ID. Your sponsor must be approved by the ministry as a sponsor, have a Ministry-issued Sponsor ID# and have registered at least one apprentice to begin using the online application. To apply on behalf of the first apprentice, your sponsor should complete <u>the paper</u> <u>application form</u> and submit it to local Ontario Apprenticeship Office.

After the approval of the first apprenticeship, your sponsor can create your registration via online portal.

If your sponsor has registered an apprentice(s) in the past and would like to train you as an additional apprentice, the sponsor can create a Skilled Trades Ontario <u>Portal</u> account, by fulfilling the following steps to start an online apprenticeship training application.

*Your sponsor will need to have a Ministry-issued Sponsor ID# to access your sponsor's Skilled Trades Ontario account online. If the sponsor does not remember, or does not have a Ministry-issued Sponsor ID#, contact the Employment Ontario Contact Centre toll-free at 1-800-387-5656 (TTY: 1-866-533-6339) or your local Employment Ontario Apprenticeship office for the steps to follow.



If you or your sponsor does not remember login email address, **Contact Skilled Trades Ontario at (647)-847-3000 or toll-free (Ontario only) 1-855-299-0028, 8:30 am to 5:00 pm EST to find out what email address to use when creating your My Ontario account.

C. DOCUMENTS REQUIRED TO REGISTER AN APPRENTICE

You can apply online through the Skilled Trades Ontario Portal. This link will take you to a Public Secure account set up page. By creating an account, you will then be able to apply for the apprenticeship program.

Before you begin the application process, make sure you have this information handy:





• Your personal information:

- ✓ Social Insurance Number (SIN)
- ✓ Full mailing address

 email address (the ministry will send notices about your apprenticeship training to this email address.)

Sponsor's information:

- Full legal name (often different than the business name)
- Full mailing address
- ✓ Business phone number

Sponsor contact person's information:

- ✓ First and last name
- ✓ Phone number
- ✓ email address
- ✓ Sponsor ID#

Work arrangement details:

- ✓ Start date with the sponsor
- Number of work and training hours per week



If you're OYAP-related College Student;

You must <u>download</u> a paper application.

Save the application to your computer

Fill out the application

Print the application and sign it

Get your parent or guardian and your sponsor to sign it

Mail (or submit it in-person) the completed, signed application to your local Ontario Apprenticeship Office. (34 <u>Ontario Apprenticeship</u> <u>Offices</u> across the Province).

Once your application is reviewed, you and your sponsor will be notified it was approved

Sign Up Process

1- Visit Skilled Trades	6- Sponsor Details
Ontario Portal	Sponsor ID (optional)
Create a new Portal Account	Legal Name
Sign-in to Portal Account	Business Phone & Address
Verify Login with email code	7- Contact Details
2- Start a New Application	Name
Apprentice Training Application	Phone
Service	Email
Hairstylist	8- Employment Information
3- Consent Checkboxs	(Apprentice)
Personal information	Social Insurance Number
Sponsor	Start Date of Employment
No previous application	Working Hours
 4- Apprentice Information Id Status 5- Education or Training High School Diploma or Equivalent Public or Private College Diploma 	9- Supporting Docs Proof of Age Social Insurance Number Edu./Tra. Documents 10- Submit Application Review App. Summary
Out of Province Training	Submit Confirmation Email

With the successful submission of your apprenticeship application, you will receive an automatic email from your local Ontario Apprenticeship Office with related email & phone contact information. You can always check your application status at Skilled Trades Ontario Portal Home Dashboard.

D. HOW TO FILL IN A TRAINING AGREEMENT

Once your apprenticeship application has approved you and your sponsor will then **sign a training agreement confirming the terms of the apprenticeship**, and the ministry will also register your sponsor's signed training agreement.

The agreement confirms that:

As a registered apprentice, you can apply for provincial and federal financial incentives.

If you don't have any College or Private School credit, your sponsor ensures that as an apprentice you will have time to complete the formal in-school training. Your local Ontario apprenticeship office will formally invite you to attend the in-school training. This inschool training does not apply to the candidates coming with OYAP course credits.

> Your sponsor will confirm when you as a hairstylist apprentice have completed your workplace training based on apprenticeship training standards, hours logged, and skills acquired.



A1.1.3 REGISTRATION PROCEDURE

Complete an apprenticeship

- Certificate of Apprenticeship
- Provisional Certificate of Qualification

COMPLETE AN APPRENTICESHIP

Certificate of Apprenticeship

Your sponsor must send the local apprenticeship office documents stating you've completed your training. This could be a letter from the sponsor, and proof of sign-off of the apprenticeship training standard logbook. You or your sponsor are encouraged to speak with your Ministry training consultant to confirm completion requirements when you're ready to complete the hairstylist apprenticeship.


When you complete your training as an apprentice, you receive a Certificate of Apprenticeship. The Ministry will send the certificate to you within six weeks from the time the Ministry receives your completion package.

Provisional Certificate of Qualification

After your Training Consultant has confirmed completion of all training requirements you will be issued a Provisional Certificate of Qualification for a one-year period. During this one-year period you are eligible to write your Certificate of Qualification examination.

To become a licensed hairstylist, you are required to write the Certificate of Qualification exam,

The Certificate of Qualification exam is multiple-choice for all trades. You need to score **at least 70%** to pass,



Arrange the exam

To arrange the exam, you need to:

Contact Skilled Trades Ontario to pay exam fee of \$150 (+HST)
- 1-855-299-0028 (toll-free)
- 647-847-3000 (GTA)

Contact your local Apprenticeship
 Office to book a date for your exam
 Exams are offered year-round in
 the Ontario apprenticeship offices
 exam centers across province.

Certificate of Apprenticeship

Training Logbook

Once you've paid the fee and scheduled the exam, you can start preparing for it using the <u>Exam</u> <u>Preparation Guide</u> from Skilled Trades Ontario.



Provisional Certificate of Qualification (1 year)

> Prepare and study for the exam

Certificate of Qualification exam

Pass the Exam



www.oph-association.com